

Oversize piston GS150 Art.Nr. 1221

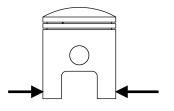
Before using our oversize pistons, the following points must be

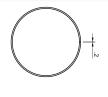
Piston clearance: The dimensions specified by the manufacturer is the <u>piston diameter</u>, measured at the largest diameter of the piston. We recommend a piston clearance of 0.11 to 0.12mm for these pistons.

recommend a piston clearance of 0.11 to 0.12mm for these pistons. The diameter of the cylinder bore is determined as follows: piston diameter + piston clearance = cylinder diameter Example: 57.90 + 0.11 = 58.01

Piston ring butt clearance: Before operation, insert each piston ring into the cylinder bore and align it at right angles. Measure the piston ring butt clearance with a feeler gauge. We recommend a backlash of 0.2mm

Too little piston clearance and piston ring butt clearance can lead to





Measure piston here

info@bollagmotos.ch

www.bollagmotos.com



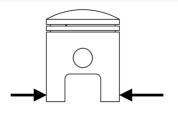
Oversize piston GS150 Art.Nr. 1221

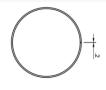
Before using our oversize pistons, the following points must be

piston clearance: The dimensions specified by the manufacturer is the piston clearance. The dimensions specified by the manufacturer is the piston clearance at the largest diameter of the piston. We recommend a piston clearance of 0.11 to 0.12mm for these pistons. The diameter of the cylinder bore is determined as follows: piston diameter + piston clearance = cylinder diameter Example: 57.90 + 0.11 = 58.01

Piston ring butt clearance: Before operation, insert each piston ring into the cylinder bore and align it at right angles. Measure the piston ring butt clearance with a feeler gauge. We recommend a backlash of

7.50 little piston clearance and piston ring butt clearance can lead to serious engine damage.





Measure piston here

info@bollagmotos.ch

www.bollagmotos.com



Oversize piston GS150 Art.Nr. 1221

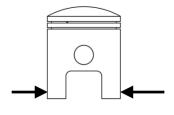
Before using our oversize pistons, the following points must be

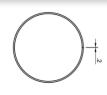
Piston clearance: The dimensions specified by the manufacturer is the piston diameter, measured at the largest diameter of the piston. We recommend a piston clearance of 0.11 to 0.12mm for these pistons.

recommend a piston clearance of 0.11 to 0.12mm for these pistons. The diameter of the cylinder bore is determined as follows: piston diameter + piston clearance = cylinder diameter Example: 57.90 + 0.11 = 58.01

Piston ring butt clearance: Before operation, insert each piston ring into the cylinder bore and align it at right angles. Measure the piston ring butt clearance with a feeler gauge. We recommend a backlash of

Too little piston clearance and piston ring butt clearance can lead to





Measure piston here



Oversize piston GS150 Art.Nr. 1221

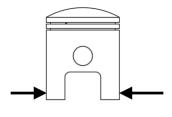
Before using our oversize pistons, the following points must be

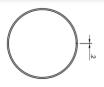
Piston clearance: The dimensions specified by the manufacturer is the piston diameter, measured at the largest diameter of the piston. We recommend a piston clearance of 0.11 to 0.12mm for these pistons.

The diameter of the cylinder bore is determined as follows: piston diameter + piston clearance = cylinder diameter Example: 57.90 + 0.11 = 58.01

Piston ring butt clearance: Before operation, insert each piston ring into the cylinder bore and align it at right angles. Measure the piston ring butt clearance with a feeler gauge. We recommend a backlash of

Too little piston clearance and piston ring butt clearance can lead to





Measure piston here

info@bollagmotos.ch